









The Humanities in Our Lives

WHERE DO HUMANITIES **MAJORS FIND WORK?**

With over 7,000,000 humanities majors in the U.S. workforce, they can be found in every occupation. (Each percentage is the share of all employed humanities graduates who work in a given type of job.)

18%

TEACHING, MUSEUM & LIBRARY 335,000 Postsecondary Teachers 642,000 Precollegiate Teachers



MANAGEMENT 135.000 Education Administrators 129,000 Marketing & Sales Managers 107,000 CEOs & Legislators



158.000 Secretaries & Administrative Assistants



SALES 108,000 Sales Supervisors



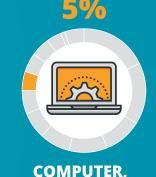
BUSINESS & FINANCE 100,000 Management Analysts 83,000 Human Resource Workers



VISUAL ARTS. WRITING & PERFORMANCE 172,000 Writers & Editors

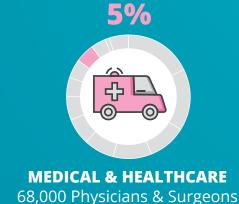


LEGAL 350,000 Lawyers, Judges & Magistrates




ENGINEERING & SCIENCE 53,000 Software Developers









OTHER (including Military)

Source: 2015 American Community Survey, U.S. Census Bureau

For more on humanities majors' occupations, earnings, and job satisfaction, visit humanities indicators.org.

The Humanities Indicators are made possible by:



AMERICAN ACADEMY OF ARTS & SCIENCES







